

General

KARDOS stands for a group of precision metering pumps which have been developed especially for applications with a high demand for accuracy, reliability and flexibility in a wide performance range.

Versions

The symmetrically designed gearbox allows the arrangement of two metering heads on the same level and the stacking of three heads above one another, thus enabling a maximally 6-head pump. Each metering head is 100% adjustable independently. Any speed adjustment to the main drive has a simultaneous effect on all metering heads, but the relative volume ratios remain unchanged.

Standard versions have the metering head on the left-hand side.

Type N...L (Symbol —)

Upon request, pumps with the metering head on the right-hand side are available. Type designation

Type N... R (Symbol ◯__)

Duplex metering pumps are available with the metering heads opposite to each other.

Type ZN... (Symbol—)

Metering head

The correct choice of the metering head depends on the aggessivity of the chemical, its temperature and viscosity, and on the system pressure.

Environmental factors (rough operating conditions, radiant heat, etc.) must also be taken into consideration.

Plastic metering heads can be used up to 10 bar; stainless steel metering heads allow operating pressures of up to max. 400 bar. Metering head pistons are available in ceramic or stainless steel material (see selection table).



Suction and discharge valves

Suction and discharge valves can be supplied as double-ball or spring-loaded single-ball valves. Spring-loaded valves are to be recommended if the chemical used has a viscosity exceeding 400 mPas.

Flushing attachment

As a standard the metering heads are provided with a flushing lantern. Flushing water should be connected if the chemical is very aggressive, in order not to cause any corrosion damage due to unavoidable leakages.

If the medium is abrasive, the flushing water will prevent premature failure of the piston and packing in the event of severe leakage. In this case, the pressure of the flushing water should be higher than that of the medium.



Technical data

KA	RDOS N		16	36	56	72	130	225	320	530	750	1300	2500	4200	
Max. pressure plastic				10									65	3	
[bar]		SS	40	00	325	250	130	80	52	32	24	13	6.5	3	
Flo	w rate at max.	[l/h]	15	34	53	68	125	215	306	500	715	1225	2400	4400	
pre	ssure	[ml/stroke]	2.5	5.6	8.8	11.3	20.7	35	51	83	119	204	392	733	
Pis	ton-ø	[mm]	8	12	15	17	23	30	36	46	55	72	100	135	
Str	oke frequency	[1/min]	100												
Su	ction lift	[mbar]		120											
Мо	tor power	[kW]	selectable 0.55 - 0.75 - 1.1- 1.5 - 2.2												
	Motoring bood	plastic		4			8					15	20	30	
	Metering head	SS		7				1	7		34	38	45	78	
Kg	Simplex	manual		95				9	6			97	98	99	
를 gear		ATE		100				10)1			102	103	104	
gear Duplex gear		manual		135			137				139	141	143		
≷ gear ATE				145			147					149	151	153	

Abrasive media

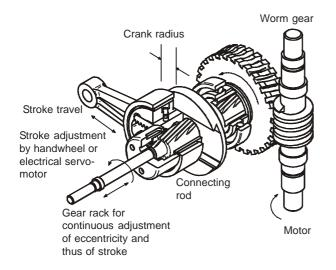
Piston packings are available as:

- 1. PTFE-braided packing and
- 2. Aramid-kevlar packing

The standard PTFE packing can be used for basically all chemicals up to a pressure of 100 bar. At higher pressures, leckage may become more severe.

In the case of abrasive media or pressures much higher than 100 bar, it is advisable to use aramid-kevlar packings if compatible with the chemical used. Aramid-kevlar is not resistant to concentrated acids ar alkalis. If these are to be metered against higher pressures, the PTFE packing must be used despite the more severe leakage, and, possibly, the flushing attachment must be connected.

Functional diagram



Drive

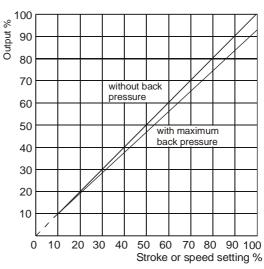
The drive consists of an oil-filled worm gear with single-stage reduction.

The heart of the KARDOS drive is the radially displaceable cam. It can be adjusted via the helical gear rack according to the desired flow rate. An advantage of this system is that, after stroke adjustment, there is no relative movement of the sliding parts. The cam acts like a rigid crank pin.

The drive is normally a 3-phase motor, although variable DC motors and explosion-proof motors are available. The stroke length, which determines the flow rate, can be varied linearly during operation between 0 and 100%. The standard version is equipped with manual adjustment. Upon request, electrical remote adjustment (ATE) is available.

By combining the variable drive motor and the remotely settable stroke length adjustment, two independent control points for the metering pump are available, and enable disturbance variable superimposition in automatic control systems.

Performance curves





Accessories

Stroke counter

Upon request, the metering pump can be fitted with an inductive scanner button to count the strokes.

Proportional metering

e.g. as a function of water meter contacts, where every contact initiates a positively adjustable pump running time of 1 to 30 seconds (see data sheets MB 1 34 01).

Metering head heating

For fluids which are solid when cold the metering head can be fitted with a warm water, steam or electrical heating.

Remote control

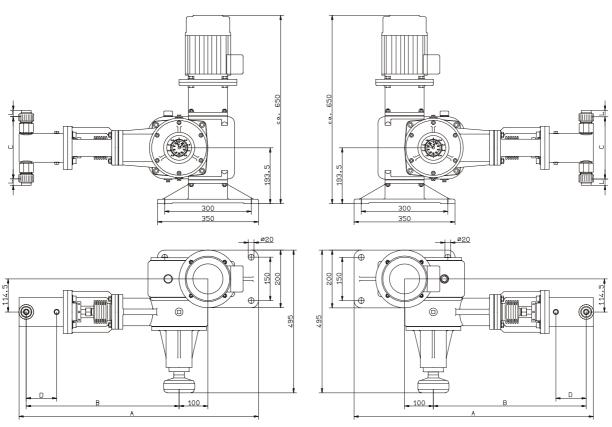
Electrical, reversible sevomotor for remote adjustment of the stroke length via a manual key or via a 3-point step controller.

See data sheet MB 1 09 02 / 9 for details.

Dimension table for simplex and duplex pumps

Рι	ump A			В		С		D		E			
Туре		Plastic SS		Plastic	SS	Plastic	SS	Plastic SS		Plastic	SS		
Ν	16		72	782	782	482	482	138	108	80	80	1215	1215
Ν	130		530	840	830	530	530	258	219	115.5	105.5	1330	1310
Ν	750			860	835	492	505	226	218	70	83	1370	1320
Ν	1300			885	835	517	505	230	218	95	83	1420	1320
Ν	2500		4200	900	875	530	530	330	308	108.5	108.5	1450	1400

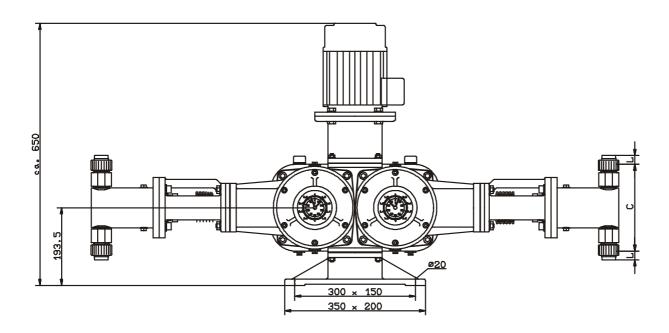
Simplex pump

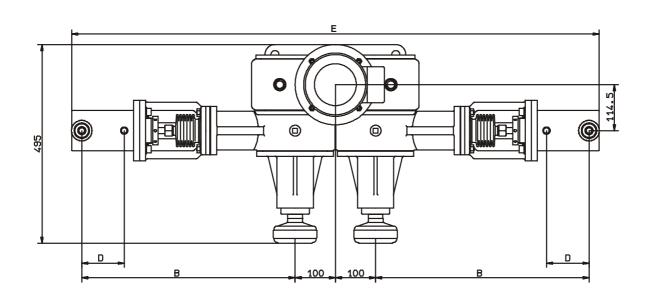


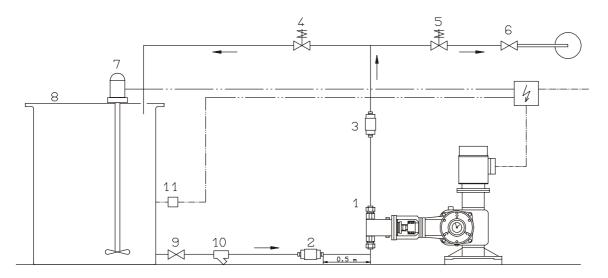
Lutz-Jesco GmbH



Douplex pump







1.Metering pump KARDOS N	MB 1 09 02
2. Pulsation dampener for suction line	MB 1 27 01
3. Pulsation dampener for discharge line	MB 1 27 01
4.Relief valve	MB 1 25 01
5.Backpressure valve	MB 1 25 01
6.Injection nozzle	MB 1 23 01

7. Electric agitator MB 1 36 01 8. Polyethylene tank MB 1 20 01 9. Shutoff valve MB 1 24 01 10. Dirt trap MB 1 22 02 11. Low level protection MB 4 10 01

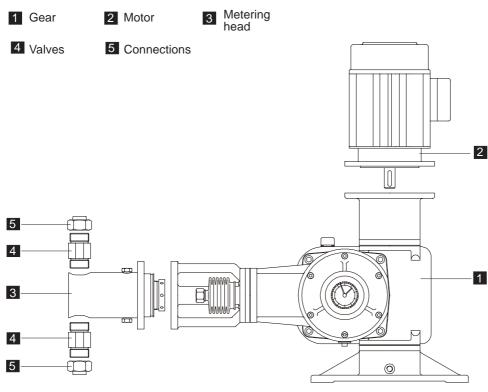
The accessories shown may be fitted as required.

Selection tables

In order to offer the user a wide variety of pumps, the metering pumps have been divided into the most important functional groups. These can be combined individually as required.

The numbers of the pump drawing refer to the corresponding selection tables.

More than 2 metering heads or superimposed metering heads on request.

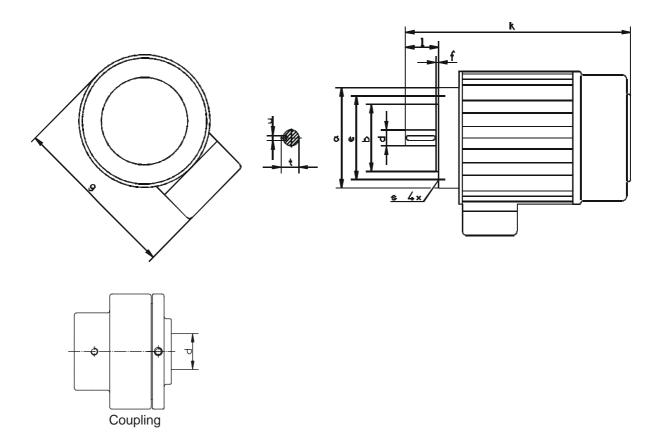


Lutz-Jesco GmbH



	1 Gear											
	Left	-hand version	Right	-hand version								
		Output adjustment										
Pump type	manual	ATE	manual	ATE								
N 16 72	29661	29671	29666	29676								
N 130 530	29662	29672	29667	29677								
N 750 1300	29663	29673	29668	29678								
N 2500	29664	29674	29669	29679								
N 4200	29665	29675	29670	29680								

Gear for multiple-head pumps upon request.



2 Motor																
			Voltage 38	30/220	V, freque	ncy 5	0 Hz,	Y cire	cuit, I	SO cl	ass B	, IP 5	4			
Motor type	'															
Assbly Part consumpt. Dimensions [mm]																
	PartNo		[A]	[kW]	[1/min]	а	g~	S	е	f	b	d	Ι	u	t	k~
RF0.55/4-7	31068	77687	2.6/1.55	0.55	1410	200	219	11.5	165	3.5	130	19	40	6	21.5	267
RF0.75/4-7	31069	77689	3.4/2.0	0.75	1400	200	219	11.5	165	3.5	130	19	40	6	21.5	267
RF1.1/4-72	31070	77137	4.8/2.8	1.1	1420	200	239	11.5	165	3.5	130	24	50	8	27	318
RF1.5/4-72	31071	77133	6.3/3.7	1.5	1420	200	239	11.5	165	3.5	130	24	50	8	27	318
RF2.2/4-75	31072	78632	8.5/4.9	2.2	1440	200	253	M10	165	3.5	130	28	60	8	31	365

Other motor versions upon request.

 $P = a \times Q \times (p+I)$ P [Watt] p [bar] pressure

Determination of motor power (approximation values for single and duplex pumps).

Q [l/h] a = 0.125



	3 M	letering head					
Packing mat	erial*	PTFE silk packing					
Metering hea	ad material	Plastic	1.4571				
Piston mater	ial	Ceramic	1.4571				
Pump type	Piston-ø						
16	8	25272	25296				
36	12	25273	25303				
56	15	25274	25310				
72	17	25275	25317				
130	23	29721	25348				
225	30	29722	26272				
320	36	29723	26276				
530	46	29725	26284				
750	55	29726	26296				
1300	72	29728	26306				
2500	100	29730	29737				
4200	135	29733 ¹⁾	29740				

^{*} Other materials upon request.

¹⁾ Piston material SS 1.4571

				4 Val	ves						
Seal material		Viton Hypalon						AF			
Valve material		Pla	Plastic 1.4571 Plastic 1.457				571	1.4	571		
Valve type	Pump type	S	D	S	D	S	D	S	D	S	D
Double-ball	N 16 N 72	18185	18186	26967	26968	18187	18188	24035	24036	26967	26968
valves	N 130 N 530	23698	23701	29785	29786	26697	23700	23699	23702	28839	28640
Spring-loaded	N 16 N 72	25162	27517	25408	23409	25161	27516	25163	25164	26775	28776
single-ball	N 130 N 530	24112	24113	29787	29788	24114	24115	22880	24102	28841	28842
valves	N 750 N 1300	23704	23704	25681	25681	23703	23703	23705	23705	_	_
	N 2500 N 4200	24073	24073	29961	29961	24072	24072	24071	24071	_	_

S = Suction valve

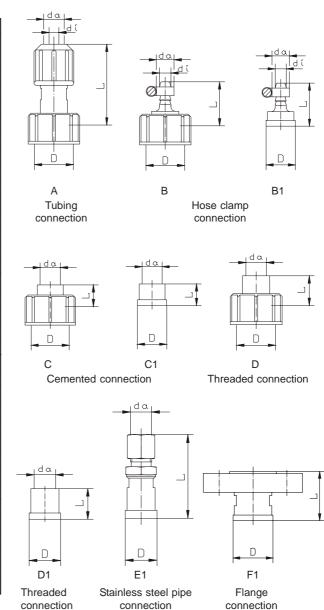
D = Discharge valve

AF = asbestos-free fiber packing



Piston Metering Pump KARDOS N

			5	С	onnecti	ons			
Pump	Dim	ensions	3				Part No		
type							material		
	DN	Abb.	ø D	di	da	L	Plastic	1.4571	
	4	Α	G 3/4	4	6	35	19480	_	
	6	Α	G 3/4	6	12	55	19175	_	
	6	Α	G 3/4	6	8	30	28159	_	
	6	В	G 3/4	6	12	30	23342	_	
	6	B1	ø 20	6	12	29	_	23426	
72	8	С	G 3/4	_	10	15	25167	_	
16 -	10	С	G 3/4	_	12	15	27518	_	
Z	6	D	G 3/4	_	G 1/4	20	25165	_	
_	6	D1	ø 20	_	G 1/4	20	_	82105	
	6	E1	ø 20	_	8	20	_	27519	
	8	E1	ø 20	_	10	20	_	23427	
	10	E1	ø 20	_	12	20	_	23428	
	10	В	G 11/4	9	15	41	25921	25925	
0	15	В	G 11/4	16	26	50	25936	25935	
N 130 - 530	10	С	G 11/4	_	16	22	27672	_	
- 0	15	С	G 11/4	_	20	22	25937	_	
13	20	С	G 11/4	_	25	22	33318	_	
Z	10	D	G 11/4	_	G 3/8	22	25930	27037	
	15	D	G 11/4	_	G 1/2	22	25943	25944	
	25	B1	68	25	34	95	24034	24063	
00	25	C1	68	_	32	40	21488	_	
13(32	C1	68	_	40	40	21491	_	
- 0	25	D1	68	_	G 1	40	_	27040	
N 750 - 1300	32	D1	68	_	G 1 1/4	40	32759	25252	
Z	25	E1	68	_	28	60	_	27852	
	25	F1	68	_	_	64	25622	25623	
0	40	C1	100	_	50	100	21548	_	
4200	40	D1	100	_	G 11/2	100	_	25255	
7 -	40	F1	100			100	27100	27101	
	50	C1	100	_	63	100	21529	_	
N 2500	50	F1	100	_	_	100	27103	27104	
Z	50	D1	100	_	G2	100	_	27046	



Pump selection

It can be seen from MB 1 09 02 / 1 that the KARDOS N 4200 metering pump is suitable for this application. Since an abrasive medium is involved, the packing material should be aramid and the metering head and piston should be made of stainless steel 1.4571. Hypalon seals are resistant to this medium and are therefore satisfactory.

Order example

A metering pump is required for injecting lime slurry. The 3.400 l/h of lime slurry at 20 $^{\circ}$ C have to be metered against 3bar. The output has to be manually adjustable.

Order

The metering pump consists of the following modules:

1 Gear: Part No. 29665

2 Drive motor: Part No. 31072

Metering head: Part No. 29740 with aramid kevlar packing

Suction valve: Part No. 24071
Discharge valve: Part No. 24071

Connections
suction and discharge
side, 2 off Part No. 27101

Piston Metering Pump KARDOS N - AT

General

Metering heads with a servomotor are used as correcting elements in automatic control systems or control lines.

A reversible AC motor allows to adjust the stroke length for each metering head, in the case of multiple-head pumps separately for each head. Manual adjustment is possible by using the hand wheel.

This type of pump is specified by adding "ATE" to the name, e.g. KARDOS N 65-ATE.

Technical data of the servomotor

Design: reversible AC motor with

reduction gear

Mains connection: 220 V, 50 Hz approx. 10 VA

Protection class: IP 54 ISO CI. B Ambient temperature: - 15°C ... + 60°C Regulating distance: 50 rotations Regulating time: 2 minutes

Position indication: mounted handwheel with

scale

Remote display: integrated potentiometer

with 1000 Ohm overall

resistance

Weight: extra weight 3 kg

Other versions of power supply or possibilities of control upon request.

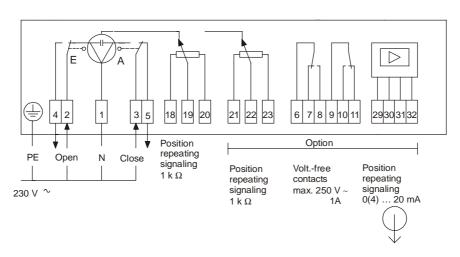
Additional equipment:

- other repeating signaling resistance than 1000 Ohm
- 2. higher protection class IP 65
- 3. other power supply

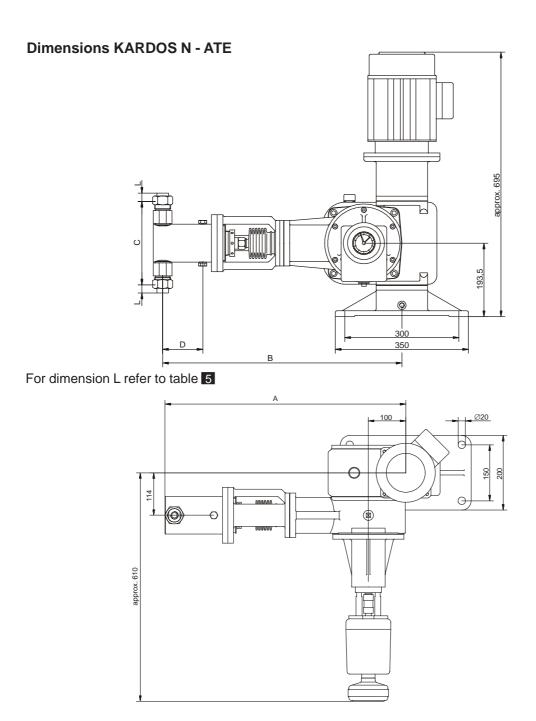
Wiring diagram

Caution!

The ATE servomotor must not be in operation when the pump motor is not working. Therefore the main motor is to be locked electrically.







Pu	mpe typ	е		Stair	nless steel	metering	head	Plastic metering head						
				Dimensions										
				Α	В	С	D	А	В	С	D			
N	16		72	782	482	108	80	782	482	138	80			
N	130		530	830	530	219	105.5	840	530	258	115.5			
N	750		1300	855	530	198	108.5	885	530	246	108.5			
N	2500		4200	875	530	308	108.5	900	530	330	108.5			