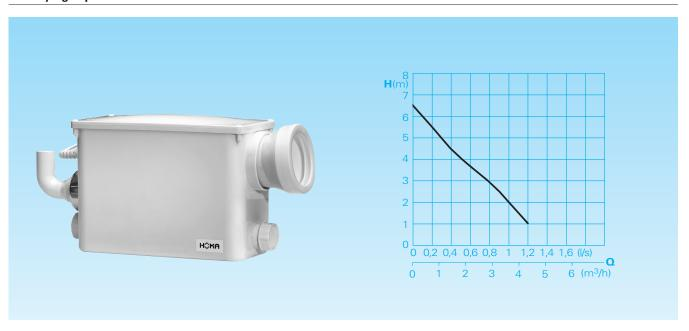




WC disposal unit with cutter pump for front-wall installation

Saniflux V

Conveying capacities



Application

Compact disposal unit for front-wall installation. Waste water disposal from WC, hand basin and shower below the sewer backflow level. Saniflux V is also ideal for subsequent installation of sanitary facilities. The symmetrical design of the collection tank allows an installation alternatively on right or left side of the WC. The built-in submersible pump with its stainless steel cutter system reduces soft solids to small pieces. A discharge pipe with 1" minimum diameter can be easily installed with minimum construction work.

DIN EN 12050-3: Design tested and monitored.

Pumped medium: Drainage water and feces. Max. temperature of pumped medium: 35°C, for brief periods up to 60°C.

Operating mode: Intermittent operation.

Design

Compact waste water disposal unit ready for connection, consisting of:

Collection tank: Odour-tight plastic collection tank. Maximum utility volume 11,5 liter. Flushing volume 6 liter.

Angled WC-inlet DN 100 for easy height adjustment to the toilet. Two lateral inlets DN 40 with integrated non-return valve, inlet height 40 mm for the connection of shower and sink at the same height. Discharge Ø 25 mm with integrated non-return valve. Air vent with activated carbon filter.

Pump: Single stage centrifugal pump with horizontal discharge. Open multiblade impeller with cutter system for the comminution of solids.

Motor: Single-phase electric motor. Thermal sensor for temperature monitoring in the winding. Insulation class B. Protection rating IP 68. Stainless steel motor shaft, prelubricated bearings, double mechanical seal.

Pump Operation Control: Water level dependent, pneumatic level control.

Materials

Plastic (ABS)
Plastic (PP)
glass fiber reinforced
Plastic (POM)
Stainless steel

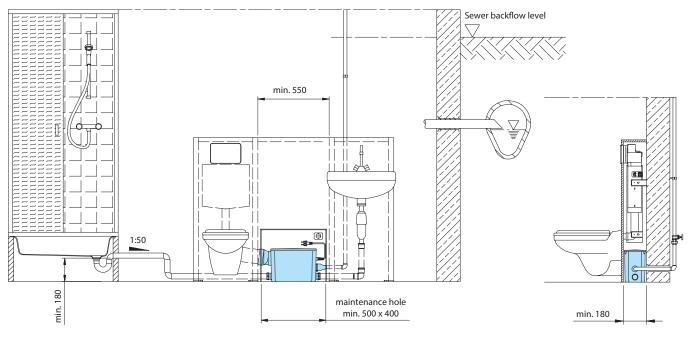
Technical data

Motor input P ₁	650 W	
Motor input P ₂	350 W	
Voltage	230V/1Ph 50Hz	
Rotational speed	2900 rpm	
Nominal current	2,1 A	
Connecting cable	H 03VVF3x0,75	
Protection rating	IP 44	
(complete appliance)		
Weight	8 kg	
Discharge	Ø 25 mm	

Scope of supply

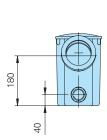
Tank with pump, 1,4 m of connecting cable with plug.

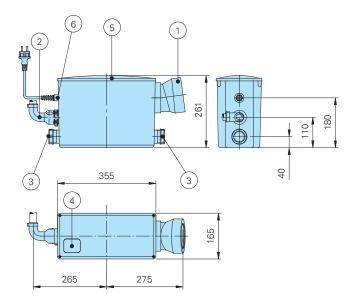
Installation example





Dimensions (all dimensions in mm)





Accessories

7.0003301103		
Description	Size	Part no.
Shut-off	BSP 1" F	2216010
gate valve,		
brass	BSP 11/4" F	2216012
	BSP 11/2" F	2216015
Bend 90°,	BSP 1" F/M	2111305
galvanized	BSP 11/4" F/M	2111405
	BSP 11/2" F/M	2111505
Transition screw	BSP 1" M/F	2114303
connection,	BSP 11/4" M/F	2114304
galvanized	BSP 11/2" M/F	2114305
Hose spigot	1"	2001313
	11/4"	2001413
	11/2"	2001513
Alarm device AL3		1586146
with water level		
collecting tank		

- ① Connection for universal low- and flat flush WC, DIN1382, Form E and F according to EN 38
- ② Connection for discharge Ø25
- 3 Screw connection for inlet DN40 (Ø40)
- 4 Ventilation and deaeration with activated carbon filter
- (5) Tank cover (screwed)
- **6** Cable inlet

